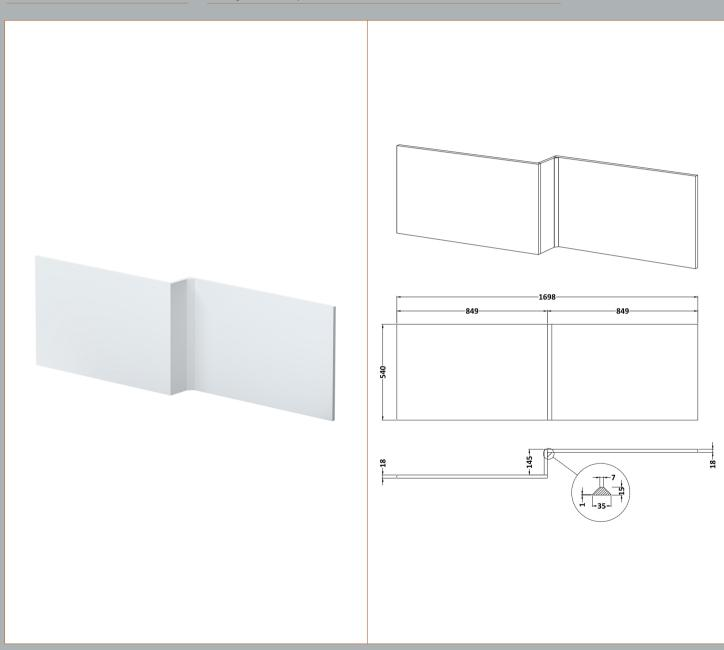
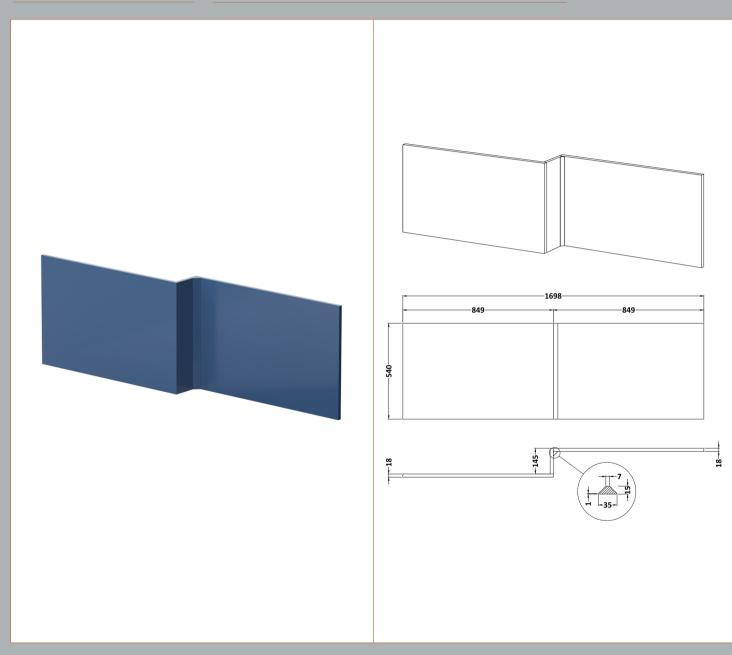
Sales Code: MOF173 Description: 1700 Square Shower Bath Front Panel



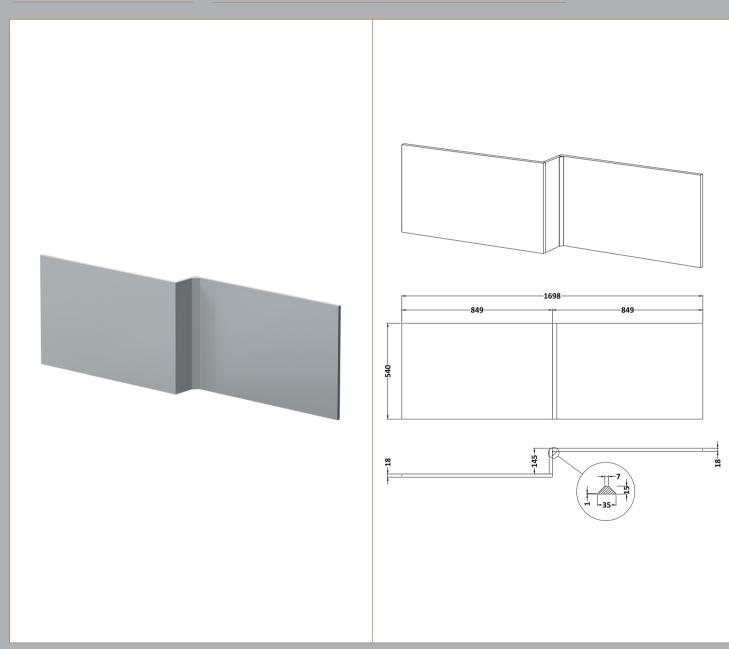
Product Dimensions	
Height (mm):	540
Width (mm):	1698
Depth (mm):	163
Nett Weight (kg):	14.3
Packaging Dimensions	17.3
Height (mm):	47
Width (mm):	555
Depth (mm):	1015
Gross Weight (kg):	14.8
	14.8
Packaging Data	D 0 11 12 D: 1 1
Box Colour:	Brown Cardboard Box - Printed
Box Qty:	1
Label Size:	100 x 50
Label Colour:	White Label
Label Qty:	2
Outer Box Dimensions (If A	Applicable)
Height (mm):	
Width (mm):	
Depth (mm):	
Gross Weight (kg):	
Barcode:	5056211874270
Product Details	
Country of Origin:	China
Fitting Instruction:	No
CE Certification:	N/A
FSC Certified Materials:	Yes
Colour:	Satin White
Construction Method:	Cam & Wood Dowel
Construction Type:	Flat-Pack
Cabinet Finish:	Not Applicable
Fascia Finish:	Mdf Painted Matt
Cabinet Thickness (mm):	
Fascia Thickness (mm):	18
Drawer Included:	Not Applicable
Drawer Type:	Not Applicable
No of Shelves:	Not Applicable
Hinge Type:	Not Applicable
Hinge Included:	Not Applicable
Adjustable Legs:	Not Applicable
Fixings Included:	Yes
Handle Style:	Not Applicable
Waste Shroud:	Not Applicable
Handle Included:	Not Applicable
Handle Type:	Not Applicable

Sales Code: MOF373 Description: 1700 Square Shower Bath Front Panel



Product Dimensions	
Height (mm):	540
Width (mm):	1698
Depth (mm):	163
Nett Weight (kg):	14.3
Packaging Dimensions	
Height (mm):	47
Width (mm):	555
Depth (mm):	1015
Gross Weight (kg):	14.8
Packaging Data	
Box Colour:	Brown Cardboard Box - Printed
Box Qty:	1
Label Size:	100 x 50
Label Colour:	White Label
Label Qty:	2
Outer Box Dimensions (If A	applicable)
Height (mm):	
Width (mm):	
Depth (mm):	
Gross Weight (kg):	
Barcode:	5056211874256
Product Details	
Country of Origin:	China
Fitting Instruction:	No
CE Certification:	N/A
FSC Certified Materials:	Yes
Colour:	Satin Blue
Construction Method:	Cam & Wood Dowel
Construction Type:	Flat-Pack
Cabinet Finish:	Not Applicable
Fascia Finish:	Mdf Painted Matt
Cabinet Thickness (mm):	
Fascia Thickness (mm):	18
Drawer Included:	Not Applicable
Drawer Type:	Not Applicable
No of Shelves:	Not Applicable
Hinge Type:	Not Applicable
Hinge Included:	Not Applicable
Adjustable Legs:	Not Applicable
Fixings Included:	Yes
Handle Style:	Not Applicable
Waste Shroud:	Not Applicable
Handle Included:	Not Applicable
Handle Type:	Not Applicable

Sales Code: MOF273 Description: 1700 Square Shower Bath Front Panel



Product Dimensions		
Height (mm):	540	
Width (mm):	1698	
Depth (mm):	163	
Nett Weight (kg):	14.3	
Packaging Dimensions		
Height (mm):	47	
Width (mm):	555	
Depth (mm):	1015	
Gross Weight (kg):	14.8	
Packaging Data		
Box Colour:	Brown Cardboard Box - Printed	
Box Qty:	1	
Label Size:	100 x 50	
Label Colour:	White Label	
Label Qty:	2	
Outer Box Dimensions (If Applicable)		
Height (mm):		
Width (mm):		
Depth (mm):		
Gross Weight (kg):		
Barcode:	5056211874263	
Product Details		
Country of Origin:	China	
Fitting Instruction:	No	
CE Certification:	N/A	
FSC Certified Materials:	Yes	
Colour:	Satin Grey	
Construction Method:	Cam & Wood Dowel	
Construction Type:	Flat-Pack	
Cabinet Finish:	Not Applicable	
Fascia Finish:	Mdf Painted Matt	
Cabinet Thickness (mm):		
Fascia Thickness (mm):	18	
Drawer Included:	Not Applicable	
Drawer Type:	Not Applicable	
No of Shelves:	Not Applicable	
Hinge Type:	Not Applicable	
Hinge Included:	Not Applicable	
Adjustable Legs:	Not Applicable	
Fixings Included:	Yes	
Handle Style:	Not Applicable	
Waste Shroud:	Not Applicable	
Handle Included:	Not Applicable	

Not Applicable

Handle Type: