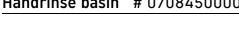
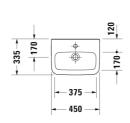
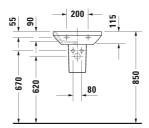
DDURAVIT











Handrinse basin	Dimension	Weight	Order number
without overflow, with tap platform, underneath glazmm	zed, 450		
Colors			
00 White Alpin			
Variant			
•	450 x 335 mm	9.500 kg	0708450000
Sanitary ceramics with the special WonderGliss surf- time to come. When ordering WonderGliss please add a "1" as elev	long		
Accessory			
Continuous flow waste for washbasins without overf	low 50 mm	0.300 kg	005024
Suitable products			
Semi pedestal for # 070845,			085831
Recommended faucets			
Single lever basin mixer S Ceramic cartridge, Projection 101 mm, Flexible connection hoses 3/8 ",, aerator adjustable, Normal spray, chrome, maximum temperature can be adjusted on installation, recommended operating pressure 3 - 5 bar, with pop-up waste set,			B21010001
Single lever basin mixer S Ceramic cartridge, Projec mm, Flexible connection hoses 3/8 ",, aerator adjust Normal spray, chrome, maximum temperature can I on installation, recommended operating pressure 3 without pop-up waste set,	table, be adjusted		B11010002
Single lever basin mixer S Ceramic cartridge, Project mm, Flexible connection hoses 3/8 ",, aerator adjust Normal spray, chrome, maximum temperature can I on installation, recommended operating pressure 3 with pop-up waste set,	table, be adjusted		B11010001



Handrinse basin # 0708450000

|< 450 mm >|

Single lever basin mixer S Ceramic cartridge, Projection 101 mm, Flexible connection hoses 3/8 ",, aerator adjustable, Normal spray, chrome, maximum temperature can be adjusted on installation, recommended operating pressure 3 - 5 bar, without pop-up waste set,	B21010002
Single lever basin mixer S Ceramic cartridge, projection 95 mm, aerator with Easy-clean spray-plate, Normal spray, connection size DN15, recommended operating pressure 3 - 5 bar, with pop-up waste set, flow rate 5,0 l/min (3 bar),	WA1010001
Single lever basin mixer S Ceramic cartridge, projection 95 mm, aerator with Easy-clean spray-plate, flow rate 5,0 l/min (3 bar), Normal spray, connection size DN15, recommended operating pressure 3 - 5 bar, without pop-up waste set,	WA1010002
Single lever basin mixer S FreshStart connection size DN15,	WA1011001
Single lever basin mixer S FreshStart connection size DN15,	WA1011002
Single lever basin mixer S MinusFlow connection size DN15,	WA1012001
Single lever basin mixer S MinusFlow connection size DN15,	WA1012002

All drawings contain the necessary measurements which are subject to standard tolerances. They are stated in mm and are non-binding. Exact measurements, in particular for customised installation scenarios, can only be taken from the finished piece.