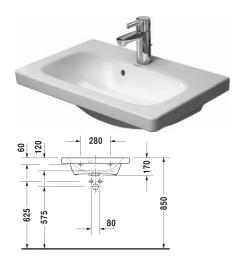
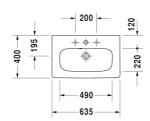
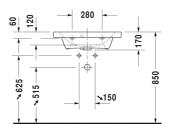
DURAVIT









Furniture washbasin compact	Dimension	Weight	Order number
vith overflow, with tap platform, underneath glazed, 635 mm			
Colors			
00 White Alpin			
Variant			
•	635 x 400 mm	15.500 kg	2337630000
Infobox			
For vanity units the space saving siphon is recommended Sanitary ceramics with the special WonderGliss surface finish time to come. When ordering WonderGliss please add a "1" as eleventh digit		ttractive-looking for a lonc	}
Sanitary ceramics with the special WonderGliss surface finish time to come.		ttractive-looking for a long	3
Sanitary ceramics with the special WonderGliss surface finish time to come. When ordering WonderGliss please add a "1" as eleventh digit		ttractive-looking for a long	005076
Sanitary ceramics with the special WonderGliss surface finish time to come. When ordering WonderGliss please add a "1" as eleventh digit Accessory	to the model number.		
Sanitary ceramics with the special WonderGliss surface finish time to come. When ordering WonderGliss please add a "1" as eleventh digit Accessory Space saving waste	to the model number. 1 1/4" mm		



Furniture washbasin compact # 2337630000

|< 635 mm >|

Single lever basin mixer M Ceramic cartridge, Projection 139 mm, Flexible connection hoses 3/8 ",, aerator adjustable, Normal spray, chrome, maximum temperature can be adjusted on installation, recommended operating pressure 3 - 5 bar, with pop-up waste set,	B11020001
Single lever basin mixer M Ceramic cartridge, Projection 139 mm, Flexible connection hoses 3/8 ",, aerator adjustable, Normal spray, chrome, maximum temperature can be adjusted on installation, recommended operating pressure 3 - 5 bar, with pop-up waste set,	B21020001
Single lever basin mixer M Ceramic cartridge, Projection 139 mm, Flexible connection hoses 3/8 ",, aerator adjustable, Normal spray, chrome, maximum temperature can be adjusted on installation, recommended operating pressure 3 - 5 bar, without pop-up waste set,	B11020002
Single lever basin mixer M Ceramic cartridge, Projection 139 mm, Flexible connection hoses 3/8 ",, aerator adjustable, Normal spray, chrome, maximum temperature can be adjusted on installation, recommended operating pressure 3 - 5 bar, without pop-up waste set,	B21020002
Single lever basin mixer M Ceramic cartridge, projection 122 mm, aerator with Easy-clean spray-plate, flow rate 5,0 l/min (3 bar), Normal spray, connection size DN15, recommended operating pressure 3 - 5 bar, with pop-up waste set,	WA1020001
Single lever basin mixer M Ceramic cartridge, projection 122 mm, aerator with Easy-clean spray-plate, flow rate 5,0 l/min (3 bar), Normal spray, connection size DN15, recommended operating pressure 3 - 5 bar, without pop-up waste set,	WA1020002
Single lever basin mixer M FreshStart connection size DN15,	WA1021001
Single lever basin mixer M FreshStart connection size DN15,	WA1021002
Single lever basin mixer M MinusFlow connection size DN15,	WA1022001
Single lever basin mixer M MinusFlow connection size DN15,	WA1022002

All drawings contain the necessary measurements which are subject to standard tolerances. They are stated in mm and are non-binding. Exact measurements, in particular for customised installation scenarios, can only be taken from the finished piece.