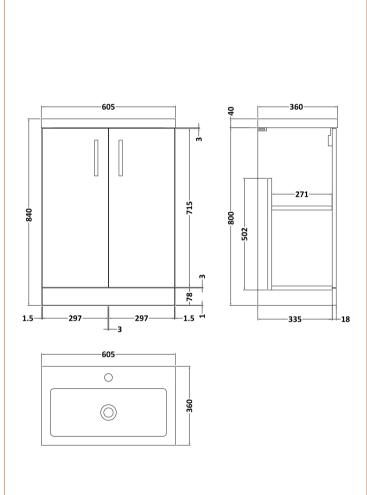
## TECHNICAL DATA SHEET

# ROXOR

Sales Code: PAL027 Description: 600 Fs 2-Door Vanity & Polymarble Basin





### **Packaging Details**

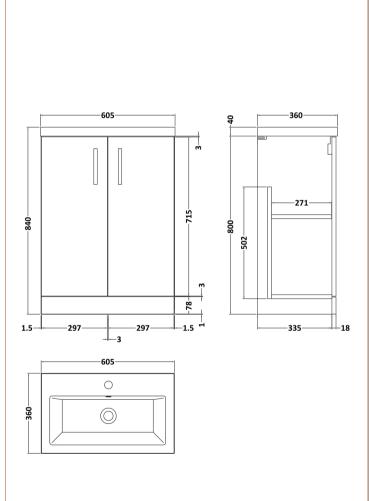
Barcode: 5056211880714

## TECHNICAL DATA SHEET

# ROXOR

Sales Code: PAL027E Description: 600 Fs 2-Door Vanity & Ceramic Basin



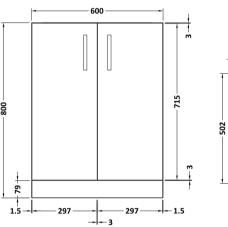


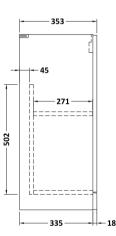
### **Packaging Details**

Barcode: 5056211886051

Sales Code: NVF103 Description: 600 Fs 2-Door Unit (335 Deep)







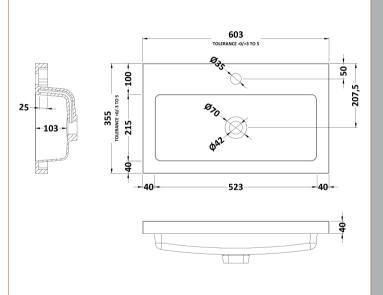
| 800                           |
|-------------------------------|
| 600                           |
| 353                           |
| 19.5                          |
|                               |
| 835                           |
| 620                           |
| 375                           |
| 20                            |
|                               |
| Brown Cardboard Box - Printed |
| 0                             |
| 0 x 0                         |
| Not Applicable                |
| 0                             |
| Applicable)                   |
|                               |
|                               |
|                               |
|                               |
| 5056211876090                 |
|                               |
| China                         |
| No                            |
| N/A                           |
| Yes                           |
| Gloss White                   |
| Cam & Wood Dowel              |
| Rigid                         |
| MFC Painted Gloss             |
| Mdf Painted Gloss             |
| 16                            |
| 18                            |
| No                            |
| Not Applicable                |
| 1                             |
| 95 Degree Soft Close          |
| Yes, Supplied                 |
| No, Not Required              |
| Yes                           |
| Contemporary                  |
| No                            |
| Yes                           |
|                               |

D-Shape

Handle Type:

Sales Code: PMB313 Description: 600 Rear Tap Basin 1Th




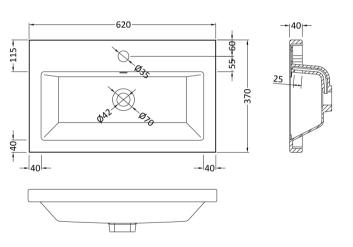


| <b>Product Dimens</b>  | sions           |                               |                     |                         |  |  |
|------------------------|-----------------|-------------------------------|---------------------|-------------------------|--|--|
| Height (mm):           | 355             |                               |                     |                         |  |  |
| Width (mm):            |                 | 603                           |                     |                         |  |  |
| Depth (mm):            | 135             | 135                           |                     |                         |  |  |
| Nett Weight (kg):      |                 | 9.66                          |                     |                         |  |  |
| Packaging Dime         | ensions         |                               |                     |                         |  |  |
| Height (mm):           |                 | 410                           |                     |                         |  |  |
| Width (mm):            | 200             | 200                           |                     |                         |  |  |
| Depth (mm):            | 650             |                               |                     |                         |  |  |
| Gross Weight (kg):     | 9.66            | 9.66                          |                     |                         |  |  |
| <b>Packaging Data</b>  |                 |                               |                     |                         |  |  |
| Box Colour:            | Brown (         | Brown Cardboard Box - Printed |                     |                         |  |  |
| Box Qty:               | ox Qty:         |                               |                     | 1                       |  |  |
| Label Size:            | 100 x 50        |                               |                     |                         |  |  |
| Label Colour:          | White Label     |                               |                     |                         |  |  |
| Label Qty:             | el Qty: 2       |                               |                     |                         |  |  |
| Outer Box Dime         | ensions (If     | Applicable)                   |                     |                         |  |  |
| Height (mm):           |                 |                               |                     |                         |  |  |
| Width (mm):            |                 |                               |                     |                         |  |  |
| Depth (mm):            |                 |                               |                     |                         |  |  |
| Gross Weight (kg):     |                 |                               |                     |                         |  |  |
| Barcode:               |                 | 5055369                       | 71982               |                         |  |  |
| <b>Product Details</b> |                 |                               |                     |                         |  |  |
| Country of Origin:     |                 | China                         |                     |                         |  |  |
| Fitting Instruction:   |                 |                               |                     |                         |  |  |
| Certification: CE &    | & UKCA: Y       | es WRAS:                      | /A WR               | AS No: N/A              |  |  |
| Product Material:      |                 | Polyma                        | le                  |                         |  |  |
| Fixing Supplied:       |                 | No                            |                     |                         |  |  |
| S                      |                 |                               |                     |                         |  |  |
| Pans/Bidets:           | Γrap Style:     | Not Applicable                | Includ              | es Seat: Not Applicable |  |  |
| Seats: S               | eat Type: 1     | Not Applicable                | Materi              | al: Not Applicable      |  |  |
| F                      | unction:        | Not Applicable                | Hinge               | Type: Not Applicable    |  |  |
| Н                      | linge Mater     | ial: Not Applica              | le                  |                         |  |  |
|                        |                 |                               |                     |                         |  |  |
| Cisterns:              | ype: Not Applic | ble Fitti                     | ngs: Not Applicable |                         |  |  |
|                        |                 | Not Applicable                |                     | <u> </u>                |  |  |
|                        | J. J.           | 1111111111                    |                     |                         |  |  |
| Basins: T              | ap Hole: O      | ne Taphole                    | Chain S             | tay Hole: No            |  |  |
| T                      | emplate: N      | ot Required                   | Waste T             | ype Req: Slotted        |  |  |
| C                      | verflow Inc     | : Yes                         |                     | w Cover: Yes            |  |  |

Inner Bowl Depth (mm): 103mm

Sales Code: CBM313 Description: Ceramic Rear Tap Basin 605X360





| D 1 (D)   |  |                                       |  |  |  |
|---|--|---------------------------------------|--|--|--|
| <b>Product Dime</b>   |  |                                       |  |  |  |
| Height (mm):  | 15   |                                       |  |  |  |
| Width (mm):   | 61   |                                       |  |  |  |
| Depth (mm):   | 37   |                                       |  |  |  |
| Nett Weight (kg)  |  | )                                     |  |  |  |
| Packaging Dir   | nensions   |                                       |  |  |  |
| Height (mm):  |  | 55                                    |  |  |  |
| Width (mm):   |  | 20                                    |  |  |  |
| Depth (mm):   |  | 200                                   |  |  |  |
| Gross Weight (kg  | g): 1(   | 0                                     |  |  |  |
| Packaging Da  |  |                                       |  |  |  |
| Box Colour:   | В  | rown Cardboard Box - Printed          |  |  |  |
| Box Qty:  | 1  |                                       |  |  |  |
| Label Size:   | 10   | 00 x 50                               |  |  |  |
| Label Colour:   | W  | /hite Label                           |  |  |  |
| Label Qty:  | 2  | 2                                     |  |  |  |
| <b>Outer Box Dir</b>  | nensions (If Applica   | able)                                 |  |  |  |
| Height (mm):  |  |                                       |  |  |  |
| Width (mm):   |  |                                       |  |  |  |
| Depth (mm):   |  |                                       |  |  |  |
| Gross Weight (kg  | g):  |                                       |  |  |  |
| Barcode:  | 50   | 056211875833                          |  |  |  |
| <b>Product Detai</b>  | ls   |                                       |  |  |  |
| Country of Origin   | n: Cl  | hina                                  |  |  |  |
| Fitting Instructio  | n: No  | 0                                     |  |  |  |
| Certification: CI   | E & UKCA: No W   | RAS: N/A WRAS No: N/A                 |  |  |  |
| Product Material  | : Vi   | treous China                          |  |  |  |
| Fixing Supplied:  | N  | 0                                     |  |  |  |
|   |  |                                       |  |  |  |
| Pans/Bidets:  | Trap Style: Not Appli  | icable Includes Seat: Not Applicable  |  |  |  |
| Seats:  | Seat Type: Not Appli   | cable Material: Not Applicable        |  |  |  |
| Scats.  |  |                                       |  |  |  |
|   | Function: Not Applicable Hinge Type: Not Applicable Hinge Material: Not Applicable |                                       |  |  |  |
|   | Timbe material. MOCA   | трисавіс                              |  |  |  |
| - C1  | O  | A II II TOUR AND A II II              |  |  |  |
| Cisterns: Operating Type: Not Applicable Fittings: Not Applicable |  |                                       |  |  |  |
|   | Lever Type: Not App  | licable                               |  |  |  |
| Basins:   | Tap Hole: One Tapho  | ole Chain Stay Hole: No               |  |  |  |
| Template: Not Re  |  |                                       |  |  |  |
|   | Overflow Inc: Yes  | Overflow Cover: Yes                   |  |  |  |
|   | Inner Bowl Depth (mr   |                                       |  |  |  |
|   | 1  | · · · · · · · · · · · · · · · · · · · |  |  |  |