
TECHNICAL DATA SHEET





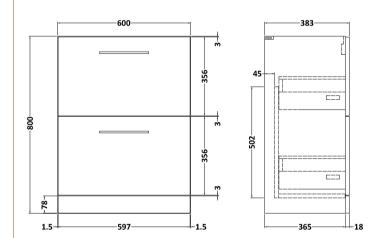
TECHNICAL DATA SHEET

ROXOR

Sales Code: NVF133

Description: 600 Fs 2-Drawer Unit (365 Deep)





Product Dimensions		
Height (mm):	800	
Width (mm):	600	
Depth (mm):	383	
Nett Weight (kg):	26	
Packaging Dimensions		
Height (mm):	835	
Width (mm):	632	
Depth (mm):	391	
Gross Weight (kg):	26.5	
Packaging Data		
Box Colour:	Brown Cardboard Box - Printed	
Box Qty:	0	
Label Size:	0 x 0	
Label Colour:	Not Applicable	
Label Qty:	0	
Outer Box Dimensions (If	Applicable)	
Height (mm):	II	
Width (mm):		
Depth (mm):		
Gross Weight (kg):		
Barcode:	5056462660646	
Product Details		
Country of Origin:	China	
Fitting Instruction:	No	
CE Certification:	N/A	
FSC Certified Materials:	Yes	
Colour:	Gloss White	
Construction Method:	Cam & Wood Dowel	
Construction Type:	Rigid	
Cabinet Finish:	MFC Painted Gloss	
Fascia Finish:	Mdf Painted Gloss	
Cabinet Thickness (mm):	16	
Fascia Thickness (mm):	18	
Drawer Included:	Yes	
Drawer Type:	80mm High Metal S/C Inc Galler	
No of Shelves:	0	
Hinge Type:	Not Applicable	
Hinge Included:	Not Applicable	
Adjustable Legs:	No, Not Required	
Fixings Included:	Yes	
Handle Style:	Contemporary	
Waste Shroud:	Yes	
Handle Included:	Yes, Supplied	
Handle Type:	D-Shape	

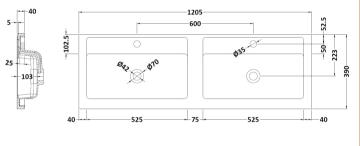
TECHNICAL DATA SHEET

ROXOR

Sales Code: PMB424

Description: Double Polymarble Basin 1205 X 390







Product Dime			
Height (mm):		390	
Width (mm): Depth (mm):		1205	
1 (/		157	
Nett Weight (kg):			
Packaging Din			
Height (mm):	100		
Width (mm):	1205		
Depth (mm):		400	
Gross Weight (kg			
Packaging Dat			
Box Colour:		Brown Cardboard Box - Printed	
Box Qty:	-	1	
Label Size:		100 x 50	
Label Colour:		White Label	
Label Qty:	2		
Outer Box Din	nensions (If Applicable)		
Height (mm):			
Width (mm):			
Depth (mm):			
Gross Weight (kg):		
Barcode:	50562118	315136	
Product Detail	ls		
Country of Origin	n: China		
Fitting Instruction			
Certification:	CE: No WRAS: N	I/A WRAS No: N/A	
Product Material:	Polymark	ble	
Fixing Supplied:	No		
Pans/Bidets:	Trap Style: Not Applicable	Includes Seat: Not Applicable	
Seats:	Seat Type: Not Applicable	Material: Not Applicable	
	Function: Not Applicable Hinge Type: Not Applicable		
	Hinge Material: Not Applicable		
Cisterns:	Operating Type: Not Applicable Fittings: Not Applicable		
	Lever Type: Not Applicable		
Basins:	Tap Hole: Two Tapholes	Chain Stay Hole: No	
	Template: Not Required	Waste Type Req: Slotted	
	Overflow Inc: Yes	Overflow Cover: Yes	
	Inner Bowl Depth (mm): 103		