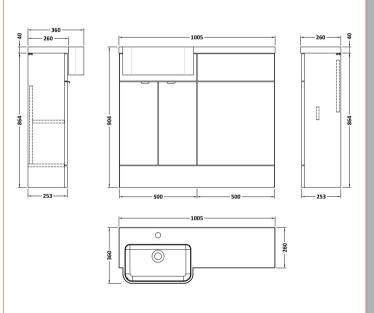
TECHNICAL DATA SHEET

ROXOR

Sales Code: CBI144 Description: 1000 Round Semi Rec Vanity & Wc Unit Lh



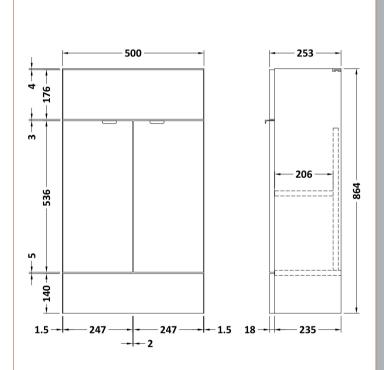


Packaging Details

Barcode: 5056211889717

Sales Code: OFF105 Description: 500 Vanity Unit (255mm Deep)






Product Dimensions				
Height (mm):	864			
Width (mm):	500			
Depth (mm):	255			
Nett Weight (kg):	15			
Packaging Dimensions				
Height (mm):	290			
Width (mm):	525			
Depth (mm):	875			
Gross Weight (kg):	15.5			
Packaging Data				
Box Colour:	Brown Cardboard Box			
Box Oty:	1			
Label Size:	100 x 50			
Label Colour:	Not Applicable			
Label Oty:	0			
Outer Box Dimensions (If	Applicable)			
Height (mm):				
Width (mm):				
Depth (mm):				
Gross Weight (kg):				
Barcode:	5055275817179			
Product Details				
Country of Origin:	China			
Fitting Instruction:	No			
CE & UKCA:	N/A			
FSC Certified Materials:	Yes			
Colour:	Gloss White			
Construction Method:	Cam & Wood Dowel			
Construction Type:	Rigid			
Cabinet Finish:	MFC Painted Gloss			
Fascia Finish:	Mdf Painted Gloss			
Cabinet Thickness (mm):	16			
Fascia Thickness (mm):	18			
Drawer Included:	No			
Drawer Type:	Not Applicable			
No of Shelves:	1			
Hinge Type:	95 Degree Clip-On Soft Close			
Hinge Included:	Yes			
Adjustable Legs:	No			
Fixings Included:	Yes			
Handle Style:	Contemporary			
Waste Shroud:	No			
Handle Included:	Yes			
Handle Type:	Wrapover			

Sales Code: OFF145 Description: 500 Wc Unit (255mm Deep)

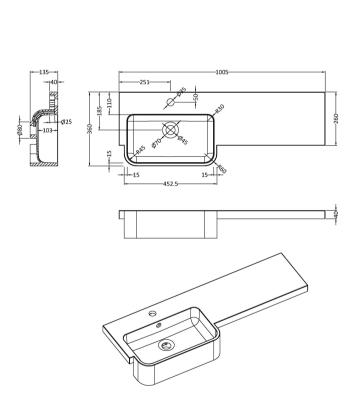




Product Dimensions				
Height (mm):	864			
Width (mm):	500			
Depth (mm):	255			
Nett Weight (kg):	11.5			
Packaging Dimensions				
Height (mm):	290			
Width (mm):	525			
Depth (mm):	875			
Gross Weight (kg):	12			
Packaging Data				
Box Colour:	Brown Cardboard Box			
Box Oty:	1			
Label Size:	100 x 50			
Label Colour:	Not Applicable			
Label Oty:	0			
Outer Box Dimensions (If	Annlicable)			
Height (mm):	Applicable)			
Width (mm):				
Depth (mm): Gross Weight (kg):				
Barcode:	5055275816752			
Product Details	3033213610132			
Country of Origin:	China			
Fitting Instruction:	No			
CE & UKCA:	N/A			
FSC Certified Materials:	Yes			
Colour:	Gloss White			
Construction Method:	Cam & Wood Dowel			
Construction Type:				
Cabinet Finish:	Rigid MFC Painted Gloss			
Fascia Finish:				
	Mdf Painted Gloss			
C-1: Thi-1 ().	1.0			
	16			
Fascia Thickness (mm):	18			
Fascia Thickness (mm): Drawer Included:	18 No			
Fascia Thickness (mm): Drawer Included: Drawer Type:	18 No Not Applicable			
Fascia Thickness (mm): Drawer Included: Drawer Type: No of Shelves:	18 No Not Applicable 0			
Fascia Thickness (mm): Drawer Included: Drawer Type: No of Shelves: Hinge Type:	18 No Not Applicable 0 Not Applicable			
Fascia Thickness (mm): Drawer Included: Drawer Type: No of Shelves: Hinge Type: Hinge Included:	18 No Not Applicable 0 Not Applicable No			
Fascia Thickness (mm): Drawer Included: Drawer Type: No of Shelves: Hinge Type: Hinge Included: Adjustable Legs:	18 No Not Applicable 0 Not Applicable No			
Fascia Thickness (mm): Drawer Included: Drawer Type: No of Shelves: Hinge Type: Hinge Included: Adjustable Legs: Fixings Included:	18 No Not Applicable 0 Not Applicable No No No No			
Drawer Included: Drawer Type: No of Shelves: Hinge Type: Hinge Included: Adjustable Legs: Fixings Included: Handle Style:	18 No Not Applicable 0 Not Applicable No No No No No Yes Not Applicable			
Fascia Thickness (mm): Drawer Included: Drawer Type: No of Shelves: Hinge Type: Hinge Included: Adjustable Legs: Fixings Included: Handle Style: Waste Shroud:	18 No Not Applicable 0 Not Applicable No No Yes Not Applicable No			
Fascia Thickness (mm): Drawer Included: Drawer Type: No of Shelves: Hinge Type: Hinge Included: Adjustable Legs: Fixings Included: Handle Style:	18 No Not Applicable 0 Not Applicable No No No No No Yes Not Applicable			

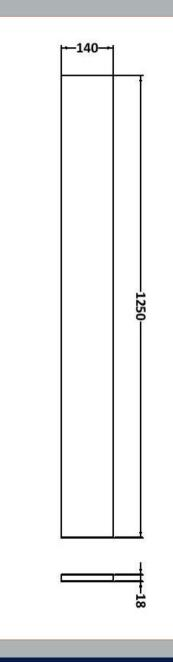
Sales Code: PMB512L Description: 1000 Round S/Recess Polymarble Basin Lh





Product Dimer	nsions				
Height (mm):		135			
Width (mm):		1003			
Depth (mm):	:	355			
Nett Weight (kg):		15			
Packaging Din	nensions				
Height (mm):		190			
Width (mm):		420			
Depth (mm):		1060			
Gross Weight (kg	g):	15			
Packaging Dat	ta				
Box Colour:		Brown Card	board Box		
Box Qty:		1			
Label Size:		100 x 50			
Label Colour:		White Label			
Label Qty:		2			
Outer Box Din	nensions (If Appli	cable)			
Height (mm):					
Width (mm):					
Depth (mm):					
Gross Weight (kg	g):				
Barcode:		5056211880	028		
Product Detail	ls				
Country of Origin	1:	China			
Fitting Instruction	1:	No			
Certification: CE	& UKCA: No V	WRAS: N/A	WRAS No: N/A		
Product Material:		Polymarble			
Fixing Supplied:		No			
Pans/Bidets:	Trap Style: Not App	olicable	Includes Seat: No		
2 1113/ 2/40031			merades seat.		
Seats:	Seat Type: Not App	dicable	Material: Not Applicable		
seats.	Function: Not Incl		Hinge Type: Not Relevant		
	Hinge Material: Not		Timgo Typo. Not Netevant		
	Timge material. 1401	Перрисавис			
G* 4	O (T N	t. A I' I. I .	Tier by the term		
Cisterns:	Operating Type: No		e Fittings: None Included		
	Lever Type: Not Applicable				
Basins:	Tap Hole: One Tap	hole	Chain Stay Hole: No		
Template: Not Req			Waste Type Req: Slotted		
	Overflow Inc: Yes		Overflow Cover: Yes		
	Inner Bowl Depth (n	nm): 103mn	n		
	• • •				

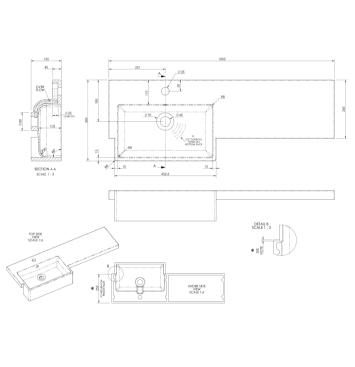
Sales Code: OFF191 Description: 1.25M Continuous Plinth (1250X140x18mm)



Product Dimensions			
Height (mm):	1250		
Width (mm):	145		
Depth (mm):	18		
Nett Weight (kg):	2		
Packaging Dimensions			
Height (mm):	20		
Width (mm):	150		
Depth (mm):	1260		
Gross Weight (kg):	2		
Packaging Data			
Box Colour:	Brown Cardboard Box		
Box Qty:	1		
Label Size:	100 x 50		
Label Colour:	Not Applicable		
Label Qty:	0		
Outer Box Dimensions (If Appl	icable)		
Height (mm):			
Width (mm):			
Depth (mm):			
Gross Weight (kg):			
Barcode:	5055275828366		
Product Details			
Country of Origin:	China		
Fitting Instruction:	No		
CE & UKCA:	N/A		
FSC Certified Materials:	Yes		
	163		
Colour:	Gloss White		
Colour:	Gloss White		
Colour: Construction Method:	Gloss White Cam & Wood Dowel		
Colour: Construction Method: Construction Type:	Gloss White Cam & Wood Dowel Flat-Pack		
Colour: Construction Method: Construction Type: Cabinet Finish:	Gloss White Cam & Wood Dowel Flat-Pack MFC Painted Gloss		
Colour: Construction Method: Construction Type: Cabinet Finish: Fascia Finish:	Gloss White Cam & Wood Dowel Flat-Pack MFC Painted Gloss Mdf Painted Gloss		
Colour: Construction Method: Construction Type: Cabinet Finish: Fascia Finish: Cabinet Thickness (mm):	Gloss White Cam & Wood Dowel Flat-Pack MFC Painted Gloss Mdf Painted Gloss 18		
Colour: Construction Method: Construction Type: Cabinet Finish: Fascia Finish: Cabinet Thickness (mm): Fascia Thickness (mm):	Gloss White Cam & Wood Dowel Flat-Pack MFC Painted Gloss Mdf Painted Gloss 18		
Colour: Construction Method: Construction Type: Cabinet Finish: Fascia Finish: Cabinet Thickness (mm): Fascia Thickness (mm): Drawer Included:	Gloss White Cam & Wood Dowel Flat-Pack MFC Painted Gloss Mdf Painted Gloss 18 18		
Colour: Construction Method: Construction Type: Cabinet Finish: Fascia Finish: Cabinet Thickness (mm): Fascia Thickness (mm): Drawer Included: Drawer Type:	Gloss White Cam & Wood Dowel Flat-Pack MFC Painted Gloss Mdf Painted Gloss 18 18 No Not Applicable		
Colour: Construction Method: Construction Type: Cabinet Finish: Fascia Finish: Cabinet Thickness (mm): Fascia Thickness (mm): Drawer Included: Drawer Type: No of Shelves:	Gloss White Cam & Wood Dowel Flat-Pack MFC Painted Gloss Mdf Painted Gloss 18 18 No Not Applicable Not Applicable		
Colour: Construction Method: Construction Type: Cabinet Finish: Fascia Finish: Cabinet Thickness (mm): Fascia Thickness (mm): Drawer Included: Drawer Type: No of Shelves: Hinge Type:	Gloss White Cam & Wood Dowel Flat-Pack MFC Painted Gloss Mdf Painted Gloss 18 18 No Not Applicable Not Applicable Not Applicable		
Colour: Construction Method: Construction Type: Cabinet Finish: Fascia Finish: Cabinet Thickness (mm): Fascia Thickness (mm): Drawer Included: Drawer Type: No of Shelves: Hinge Type: Hinge Included:	Gloss White Cam & Wood Dowel Flat-Pack MFC Painted Gloss Mdf Painted Gloss 18 18 No Not Applicable Not Applicable Not Applicable Not Applicable Not Applicable		
Colour: Construction Method: Construction Type: Cabinet Finish: Fascia Finish: Cabinet Thickness (mm): Fascia Thickness (mm): Drawer Included: Drawer Type: No of Shelves: Hinge Type: Hinge Included: Adjustable Legs:	Gloss White Cam & Wood Dowel Flat-Pack MFC Painted Gloss Mdf Painted Gloss 18 18 No Not Applicable		
Colour: Construction Method: Construction Type: Cabinet Finish: Fascia Finish: Cabinet Thickness (mm): Fascia Thickness (mm): Drawer Included: Drawer Type: No of Shelves: Hinge Type: Hinge Included: Adjustable Legs: Fixings Included: Handle Style: Waste Shroud:	Gloss White Cam & Wood Dowel Flat-Pack MFC Painted Gloss Mdf Painted Gloss 18 18 No Not Applicable		
Colour: Construction Method: Construction Type: Cabinet Finish: Fascia Finish: Cabinet Thickness (mm): Fascia Thickness (mm): Drawer Included: Drawer Type: No of Shelves: Hinge Type: Hinge Included: Adjustable Legs: Fixings Included: Handle Style:	Gloss White Cam & Wood Dowel Flat-Pack MFC Painted Gloss Mdf Painted Gloss 18 18 No Not Applicable		

Sales Code: PMB612L Description: 1000 Square S/Recess Polymarble Basin Lh





D 1 (D:				
Product Dime	nsions	105		
Height (mm):		135		
Width (mm):		1003		
Depth (mm):		355		
Nett Weight (kg)		15		
Packaging Dir	nensions			
Height (mm):		190		
Width (mm):		420		
Depth (mm):		1060		
Gross Weight (kg		15		
Packaging Da	ta			
Box Colour:		Brown Cardboard Box		
Box Qty:		1		
Label Size:		100 x 50		
Label Colour:		White Label		
Label Qty:		2		
Outer Box Dir	nensions (If Appli	icable)		
Height (mm):				
Width (mm):				
Depth (mm):				
Gross Weight (kg	g):			
Barcode:		5056211880	042	
Product Detai	ls			
Country of Origin:		China		
Fitting Instruction:		No		
Certification: CI	E & UKCA: No	WRAS: N/A	WRAS No: N/A	
Product Material	:	Polymarble		
Fixing Supplied:		No		
Timing puppingui				
Pans/Bidets:	Trap Style: Not App	olicable	Includes Seat: No	
Seats:	Seat Type: Not App	olicable	Material: Not Applicable	
	Function: Not Inc		Hinge Type: Not Relevant	
	Hinge Material: No	t Applicable		
Cisterns:	Operating Type: No	nt Annlicable	Fittings: None Included	
Cisterns.	1 mings. None metaded			
	Lever Type: Not Ap	рисавте		
Dogings	Ton Holo: One Tee	hala	Chair Char Halas Na	
Basins:	Tap Hole: One Tap Template: Not Reg		Chain Stay Hole: No	
	*		Waste Type Req: Slotted	
	Overflow Inc: Yes		Overflow Cover: Yes	
	Inner Bowl Depth (1	nm): 103mn	1	