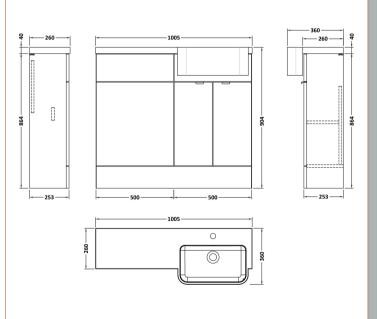
TECHNICAL DATA SHEET

ROXOR

Sales Code: CBI145 Description: 1000 Round Semi Rec Vanity & Wc Unit Rh



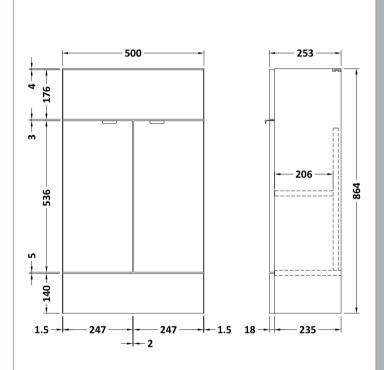


Packaging Details

Barcode: 5056211889724

Sales Code: OFF105 Description: 500 Vanity Unit (255mm Deep)






Product Dimensions			
Height (mm):	864		
Width (mm):	500		
Depth (mm):	255		
Nett Weight (kg):	15		
Packaging Dimensions			
Height (mm):	290		
Width (mm):	525		
Depth (mm):	875		
Gross Weight (kg):	15.5		
Packaging Data			
Box Colour:	Brown Cardboard Box		
Box Oty:	1		
Label Size:	100 x 50		
Label Colour:	Not Applicable		
Label Oty:	0		
Outer Box Dimensions (If	Applicable)		
Height (mm):			
Width (mm):			
Depth (mm):			
Gross Weight (kg):			
Barcode:	5055275817179		
Product Details			
Country of Origin:	China		
Fitting Instruction:	No		
CE & UKCA:	N/A		
FSC Certified Materials:	Yes		
Colour:	Gloss White		
Construction Method:	Cam & Wood Dowel		
Construction Type:	Rigid		
Cabinet Finish:	MFC Painted Gloss		
Fascia Finish:	Mdf Painted Gloss		
Cabinet Thickness (mm):	16		
Fascia Thickness (mm):	18		
Drawer Included:	No		
Drawer Type:	Not Applicable		
No of Shelves:	1		
Hinge Type:	95 Degree Clip-On Soft Close		
Hinge Included:	Yes		
Adjustable Legs:	No		
Fixings Included:	Yes		
Handle Style:	Contemporary		
Waste Shroud:	No		
Handle Included:	Yes		
Handle Type:	Wrapover		

Sales Code: OFF145 Description: 500 Wc Unit (255mm Deep)

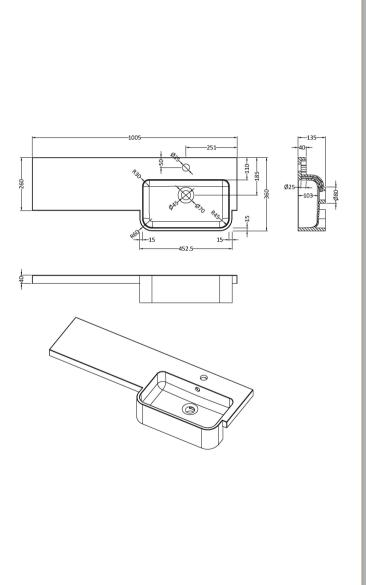




Product Dimensions			
Height (mm):	864		
Width (mm):	500		
Depth (mm):	255		
Nett Weight (kg):	11.5		
Packaging Dimensions			
Height (mm):	290		
Width (mm):	525		
Depth (mm):	875		
Gross Weight (kg):	12		
Packaging Data			
Box Colour:	Brown Cardboard Box		
Box Oty:	1		
Label Size:	100 x 50		
Label Colour:	Not Applicable		
Label Oty:	0		
Outer Box Dimensions (If	Annlicable)		
Height (mm):	Аррисавіс)		
Width (mm):			
Depth (mm):			
Gross Weight (kg):			
Barcode:	5055275816752		
Product Details	3033213010132		
Country of Origin:	China		
Fitting Instruction:	No		
CE & UKCA:	N/A		
FSC Certified Materials:	Yes		
Colour:	Gloss White		
Construction Method:	Cam & Wood Dowel		
Construction Type:	Rigid		
Cabinet Finish:	MFC Painted Gloss		
Fascia Finish:	Mdf Painted Gloss		
Cabinet Thickness (mm):	16		
Fascia Thickness (mm):	18		
Drawer Included:	No		
Drawer Type:	Not Applicable		
No of Shelves:	0		
	<u> </u>		
	Not Applicable		
Hinge Type:	Not Applicable		
Hinge Type: Hinge Included:	No		
Hinge Type: Hinge Included: Adjustable Legs:	No No		
Hinge Type: Hinge Included: Adjustable Legs: Fixings Included:	No No Yes		
Hinge Type: Hinge Included: Adjustable Legs: Fixings Included: Handle Style:	No No Yes Not Applicable		
Hinge Type: Hinge Included: Adjustable Legs: Fixings Included: Handle Style: Waste Shroud:	No No Yes Not Applicable No		
Hinge Type: Hinge Included: Adjustable Legs: Fixings Included: Handle Style:	No No Yes Not Applicable		

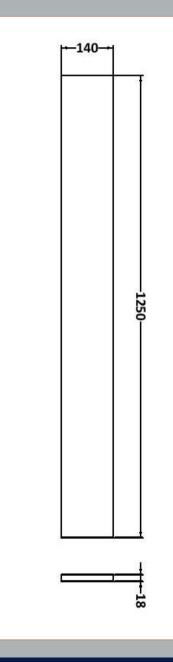
Sales Code: PMB512R Description: 1000 Round S/Recess Polymarble Basin Rh





Product Dime	nsions			
Height (mm):		135		
Width (mm):		1003		
Depth (mm):		355		
Nett Weight (kg)	:	15		
Packaging Di				
Height (mm):		190		
Width (mm):		420		
Depth (mm):		1060		
Gross Weight (kg):		15		
Packaging Da	ta			
Box Colour:		Brown Cardboard Box		
Box Oty:		1		
Label Size:		100 x 50		
Label Colour:		White Label		
Label Qty:		2		
Outer Box Di	mensions (If Appli	cable)		
Height (mm):	<u> </u>			
Width (mm):				
Depth (mm):				
Gross Weight (kg	g):			
Barcode:	Į.	5056211880	035	
Product Detai	ls			
Country of Origin:		China		
Fitting Instruction:		No		
Certification: Cl	E & UKCA: No V	VRAS: N/A	WRAS No: N/A	
Product Material	: 1	Polymarble		
Fixing Supplied:	ı	No		
Pans/Bidets:	Trap Style: Not App	licable	Includes Seat: No	
Seats:	Seat Type: Not App	licable	Material: Not Applicable	
	Function: Not Incl		Hinge Type: Not Relevant	
	Hinge Material: Not	Applicable		
Cisterns:	Operating Type: No	t Applicable	Fittings: None Included	
	Lever Type: Not Ap		<i>g</i>	
Basins:	Tap Hole: One Tapl	nole	Chain Stay Hole: No	
	Template: Not Requ		Waste Type Reg: Slotted	
	Overflow Inc: Yes		Overflow Cover: Yes	
	Inner Bowl Depth (n	ım): 103mm	1	

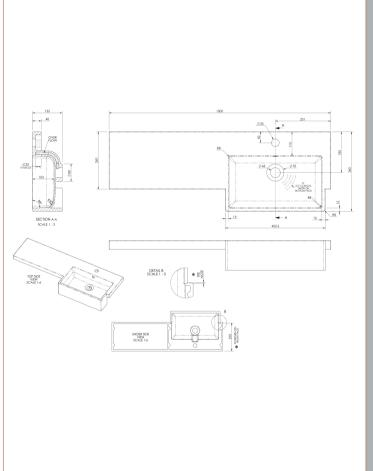
Sales Code: OFF191 Description: 1.25M Continuous Plinth (1250X140x18mm)



Product Dimensions			
Height (mm):	1250		
Width (mm):	145		
Depth (mm):	18		
Nett Weight (kg):	2		
Packaging Dimensions			
Height (mm):	20		
Width (mm):	150		
Depth (mm):	1260		
Gross Weight (kg):	2		
Packaging Data			
Box Colour:	Brown Cardboard Box		
Box Qty:	1		
Label Size:	100 x 50		
Label Colour:	Not Applicable		
Label Qty:	0		
Outer Box Dimensions (If Appl	icable)		
Height (mm):			
Width (mm):			
Depth (mm):			
Gross Weight (kg):			
Barcode:	5055275828366		
Product Details			
Country of Origin:	China		
Fitting Instruction:	No		
CE & UKCA:	N/A		
FSC Certified Materials:	Yes		
Colour:	Gloss White		
Construction Method:	Cam & Wood Dowel		
Construction Type:	Flat-Pack		
Cabinet Finish:	MFC Painted Gloss		
Fascia Finish:	Mdf Painted Gloss		
Cabinet Thickness (mm):	18		
Fascia Thickness (mm):	18		
Drawer Included:	No		
D T	NO		
Drawer Type:	Not Applicable		
No of Shelves:	Not Applicable Not Applicable		
	Not Applicable Not Applicable Not Applicable		
No of Shelves:	Not Applicable Not Applicable Not Applicable Not Applicable Not Applicable		
No of Shelves: Hinge Type: Hinge Included: Adjustable Legs:	Not Applicable Not Applicable Not Applicable Not Applicable Not Applicable No		
No of Shelves: Hinge Type: Hinge Included:	Not Applicable Not Applicable Not Applicable Not Applicable Not Applicable No No		
No of Shelves: Hinge Type: Hinge Included: Adjustable Legs: Fixings Included: Handle Style:	Not Applicable Not Applicable Not Applicable Not Applicable Not Applicable No No No No		
No of Shelves: Hinge Type: Hinge Included: Adjustable Legs: Fixings Included: Handle Style: Waste Shroud:	Not Applicable Not Applicable Not Applicable Not Applicable Not Applicable No No No Not Applicable Not Applicable		
No of Shelves: Hinge Type: Hinge Included: Adjustable Legs: Fixings Included: Handle Style:	Not Applicable Not Applicable Not Applicable Not Applicable Not Applicable No No No No		

Sales Code: PMB612R Description: 1000 Square S/Recess Polymarble Basin Rh





Product Dimer	nsions				
Height (mm):	:	135			
Width (mm):	1	1003			
Depth (mm):	3	355			
Nett Weight (kg):	:	15			
Packaging Din	nensions				
Height (mm):		190			
Width (mm):	4	420			
Depth (mm):		1060			
Gross Weight (kg	g):	15			
Packaging Dat	ta				
Box Colour:		Brown Card	board Box		
Box Qty:		1			
Label Size:		100 x 50			
Label Colour:	1	White Label			
Label Qty:	:	2			
Outer Box Din	nensions (If Appli	cable)			
Height (mm):					
Width (mm):					
Depth (mm):					
Gross Weight (kg	g):				
Barcode:		5056211880	059		
Product Detail	ls				
Country of Origin	1: (China			
Fitting Instruction	1: 1	Vo			
Certification: CE	& UKCA: No V	VRAS: N/A	WRAS No: N/A		
Product Material:	I	Polymarble			
Fixing Supplied:	I	No			
Pans/Bidets:	Trap Style: Not App	licable	Includes Seat: No		
I tills/ Diacts:	1140 50,10. 1100,100	Treaste	merades seat. No		
Seats:	Seat Type: Not App	licable	Material: Not Applicable		
seats.	Function: Not Incl		Hinge Type: Not Relevant		
	Hinge Material: Not		Timge Type. Not Netevant		
	Timge material. NOT	Аррисавие			
C1 .	O .: T		The state of the s		
Cisterns:	Operating Type: No		e Fittings: None Included		
	Lever Type: Not Applicable				
Danima	Tou Halos One Tour		OL: OL III N.		
Basins: Tap Hole: One Tap Template: Not Req			Chain Stay Hole: No		
		iirea	Waste Type Req: Slotted		
	Overflow Inc: Yes Overflow Cover: Yes				
	Inner Bowl Depth (mm): 103mm				