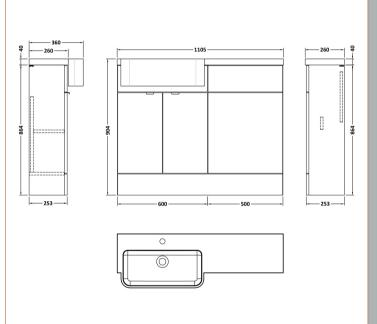
TECHNICAL DATA SHEET

ROXOR

Sales Code: CBI146 Description: 1100 Round Semi Rec Vanity & Wc Unit Lh



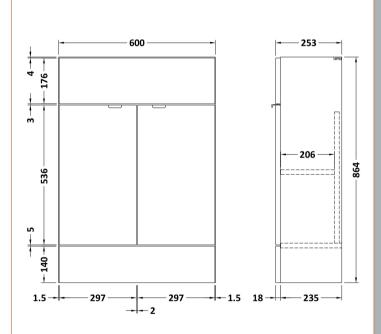


Packaging Details

Barcode: 5056211889731

Sales Code: OFF107 Description: 600 Vanity Unit (255mm Deep)






Product Dimensions	
Height (mm):	864
Width (mm):	600
	255
Depth (mm): Nett Weight (kg):	17
	11
Packaging Dimensions	
Height (mm):	290
Width (mm):	625
Depth (mm):	875
Gross Weight (kg):	17.5
Packaging Data	
Box Colour:	Brown Cardboard Box
Box Qty:	1
Label Size:	100 x 50
Label Colour:	Not Applicable
Label Qty:	0
Outer Box Dimensions (If App	licable)
Height (mm):	
Width (mm):	
Depth (mm):	
Gross Weight (kg):	
Barcode:	5055275817223
Product Details	
Country of Origin:	China
Fitting Instruction:	No
CE & UKCA:	N/A
FSC Certified Materials:	Yes
Colour:	Gloss White
Construction Method:	Cam & Wood Dowel
Construction Type:	Rigid
Cabinet Finish:	MFC Painted Gloss
Fascia Finish:	Mdf Painted Gloss
Cabinet Thickness (mm):	16
Fascia Thickness (mm):	18
Drawer Included:	No
Drawer Type:	Not Applicable
No of Shelves:	1
Hinge Type:	95 Degree Clip-On Soft Close
Hinge Included:	Yes
Adjustable Legs:	No
Fixings Included:	Yes
Handle Style:	Contemporary
Waste Shroud:	No
Handle Included:	Yes
Handle Type:	Wrapover

Sales Code: OFF145 Description: 500 Wc Unit (255mm Deep)

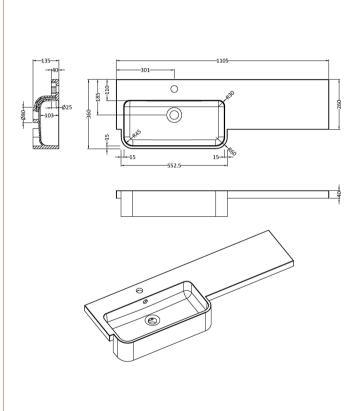




Product Dimensions	
Height (mm):	864
Width (mm):	500
Depth (mm):	255
Nett Weight (kg):	11.5
Packaging Dimensions	
Height (mm):	290
Width (mm):	525
Depth (mm):	875
Gross Weight (kg):	12
Packaging Data	
Box Colour:	Brown Cardboard Box
Box Oty:	1
Label Size:	100 x 50
Label Colour:	Not Applicable
Label Oty:	0
Outer Box Dimensions (If	Annlicable)
Height (mm):	Аррисавіс)
Width (mm):	
Depth (mm):	
Gross Weight (kg):	
Barcode:	5055275816752
Product Details	3033213010132
Country of Origin:	China
Fitting Instruction:	No
CE & UKCA:	N/A
FSC Certified Materials:	Yes
Colour:	Gloss White
Construction Method:	Cam & Wood Dowel
Construction Type:	Rigid
Cabinet Finish:	MFC Painted Gloss
Fascia Finish:	Mdf Painted Gloss
Cabinet Thickness (mm):	16
Fascia Thickness (mm):	18
Drawer Included:	No
Drawer Type:	Not Applicable
No of Shelves:	0
	<u> </u>
	Not Applicable
Hinge Type:	Not Applicable
Hinge Type: Hinge Included:	No
Hinge Type: Hinge Included: Adjustable Legs:	No No
Hinge Type: Hinge Included: Adjustable Legs: Fixings Included:	No No Yes
Hinge Type: Hinge Included: Adjustable Legs: Fixings Included: Handle Style:	No No Yes Not Applicable
Hinge Type: Hinge Included: Adjustable Legs: Fixings Included: Handle Style: Waste Shroud:	No No Yes Not Applicable No
Hinge Type: Hinge Included: Adjustable Legs: Fixings Included: Handle Style:	No No Yes Not Applicable

Sales Code: PMB513L Description: 1100 Round S/Recess Polymarble Basin Lh

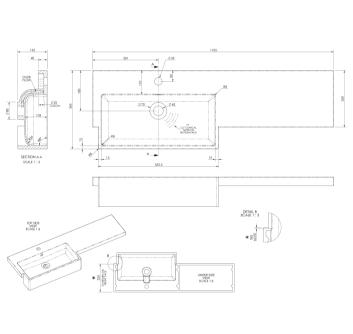




Product Dime	ensions			
Height (mm):		35		
Width (mm):		103		
Depth (mm): Nett Weight (kg):		55		
		5		
Packaging Di	mensions			
Height (mm):	1	90		
Width (mm):		20		
Depth (mm): Gross Weight (kg):		1160 16		
Box Colour:		Brown Cardboard Box - Printed		
Box Qty:				
Label Size:		00 x 50		
Label Colour:		/hite Label		
Label Qty:				
Outer Box Di	mensions (If Applic	able)		
Height (mm):				
Width (mm):				
Depth (mm):				
Gross Weight (k	g):			
Barcode:	5	0562118789	964	
Product Detail	ils			
Country of Origi	in: C	hina		
Fitting Instruction	on: N	0		
Certification: Cl	E & UKCA: No W	RAS: N/A	WRAS No: N/A	
Product Material:		olymarble		
Fixing Supplied:		0		
Pans/Bidets:	Trap Style: Not Appl	icable	Includes Seat: Not Applicable	
Seats:	Seat Type: Not Appli	cable	Material: Not Applicable	
Scats.	Function: Not Appli		Hinge Type: Not Applicable	
	Hinge Material: Not		imge 1)pe. Not/Applicable	
	1111180 111110111111 140(7	тррпсавіс		
<u>C.</u> 1	On antina Tanan Nat	مامادة المصادات	Pissing a Not Applicable	
		Fittings: Not Applicable		
	Lever Type: Not App	ilcable		
Basins:	Tap Hole: One Taph	ole i	Chain Stay Hole: No	
	Template: Not Requi		Waste Type Req: Slotted	
	Overflow Inc: Yes		Overflow Cover: Yes	
	Inner Bowl Depth (mi			

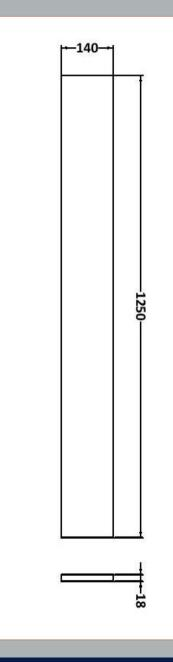
Sales Code: PMB613L Description: 1100 Square S/Recess Polymarble Basin Lh





Product Dime	nsions
Height (mm):	135
Width (mm):	1103
Depth (mm):	355
Nett Weight (kg):	
Packaging Din	
Height (mm):	190
Width (mm):	420
Depth (mm):	1160
Gross Weight (kg	
Packaging Dat	
Box Colour:	Brown Cardboard Box - Printed
Box Qty:	1
Label Size:	100 x 50
Label Colour:	White Label
Label Qty:	2
Outer Box Din	nensions (If Applicable)
Height (mm):	
Width (mm):	
Depth (mm):	
Gross Weight (kg	r):
Barcode:	5056211879022
Product Detail	ls
Country of Origin	n: China
Fitting Instruction	n: No
Certification: CE	& UKCA: No WRAS: N/A WRAS No: N/A
Product Material:	Polymarble
Fixing Supplied:	No
Pans/Bidets:	Trap Style: Not Applicable Includes Seat: Not Applicable
Seats:	Seat Type: Not Applicable Material: Not Applicable
Settest	Function: Not Applicable Hinge Type: Not Applicable
	Hinge Material: Not Applicable
Cisterns:	Operating Type: Not Applicable Fittings: Not Applicable
Cisterns:	
	Lever Type: Not Applicable
Basins:	Tap Hole: One Taphole Chain Stay Hole: No
	Template: Not Required Waste Type Req: Slotted
	Overflow Inc: Yes Overflow Cover: Yes
	Inner Bowl Depth (mm): 103mm
	1 () 200

Sales Code: OFF191 Description: 1.25M Continuous Plinth (1250X140x18mm)



Product Dimensions	
Height (mm):	1250
Width (mm):	145
Depth (mm):	18
Nett Weight (kg):	2
Packaging Dimensions	
Height (mm):	20
Width (mm):	150
Depth (mm):	1260
Gross Weight (kg):	2
Packaging Data	
Box Colour:	Brown Cardboard Box
Box Qty:	1
Label Size:	100 x 50
Label Colour:	Not Applicable
Label Qty:	0
Outer Box Dimensions (If Appl	icable)
Height (mm):	
Width (mm):	
Depth (mm):	
Gross Weight (kg):	
Barcode:	5055275828366
Product Details	
Country of Origin:	China
Fitting Instruction:	No
CE & UKCA:	N/A
FSC Certified Materials:	Yes
Colour:	Gloss White
Construction Method:	Cam & Wood Dowel
Construction Type:	Flat-Pack
Cabinet Finish:	MFC Painted Gloss
Fascia Finish:	Mdf Painted Gloss
Cabinet Thickness (mm):	18
Fascia Thickness (mm):	18
Drawer Included:	No
D T	NO
Drawer Type:	Not Applicable
No of Shelves:	Not Applicable Not Applicable
	Not Applicable Not Applicable Not Applicable
No of Shelves:	Not Applicable Not Applicable Not Applicable Not Applicable Not Applicable
No of Shelves: Hinge Type: Hinge Included: Adjustable Legs:	Not Applicable Not Applicable Not Applicable Not Applicable Not Applicable No
No of Shelves: Hinge Type: Hinge Included:	Not Applicable Not Applicable Not Applicable Not Applicable Not Applicable No No
No of Shelves: Hinge Type: Hinge Included: Adjustable Legs: Fixings Included: Handle Style:	Not Applicable Not Applicable Not Applicable Not Applicable Not Applicable No No No No
No of Shelves: Hinge Type: Hinge Included: Adjustable Legs: Fixings Included: Handle Style: Waste Shroud:	Not Applicable Not Applicable Not Applicable Not Applicable Not Applicable No No No Not Applicable Not Applicable
No of Shelves: Hinge Type: Hinge Included: Adjustable Legs: Fixings Included: Handle Style:	Not Applicable Not Applicable Not Applicable Not Applicable Not Applicable No No No No