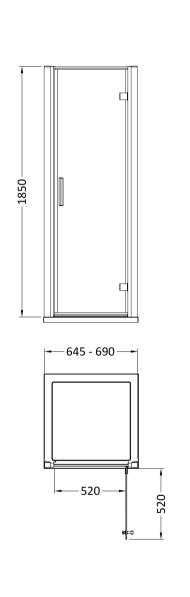
Sales Code: AQHD70 Description: Pacific Hinged Shower Door 700mm

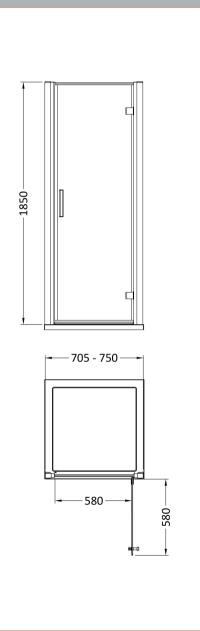




<b>Product Dimensions</b>	
Height (mm):	1850
Width (mm):	690
Depth (mm):	44
Nett Weight (kg):	24.5
<b>Packaging Dimensions</b>	
Height (mm):	1910
Width (mm):	725
Length (mm):	65
Gross Weight (kg):	24.5
Packaging Data	
Box Colour:	Brown Cardboard Box - Printed
Box Qty:	1
Label Size:	100 x 50
Label Colour:	Not Applicable
Label Qty:	0
<b>Outer Box Dimensions (If</b>	Applicable)
Height (mm):	
Width (mm):	
Depth (mm):	
Length (mm):	
Gross Weight (kg):	
Barcode:	5055369080359
<b>Product Details</b>	
Country of Origin:	China
Fitting Instruction:	No
CE & UKCA:	Yes
Profile Material:	Aluminium
Profile Finish:	Chrome
Adjustments (mm):	645mm - 690mm
Entry Width (mm):	520mm
Swing In Dim (mm):	N/A
Swing Out Dim (mm):	520mm
Radius (mm):	Not Applicable
Glass Thickness (mm):	6
Easy Fit:	No
Easy Clean:	No
Handle Style:	Square T Shape Handle
Handle Material:	Metal
Enclosure Design:	Semi-Frameless
Wheel Type:	Not Applicable
Support Bar Included:	Support Bar Not Included
Extras:	None

Sales Code: AQHD76 Description: Pacific Hinged Shower Door 760mm

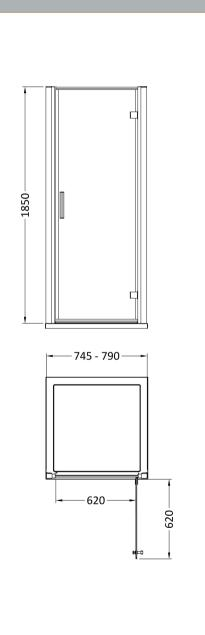




1850
750
44
25.1
1910
785
65
25.1
Brown Cardboard Box - Printed
1
100 x 50
Not Applicable
0
licable)
5055369080366
China
No
Yes
Aluminium
Chrome
705mm - 750mm
580mm
N/A
580mm
Not Applicable
6
No
No
Square T Shape Handle
Metal
Semi-Frameless
Not Applicable
Support Bar Not Included
None

Sales Code: AQHD80 Description: Pacific Hinged Shower Door 800mm

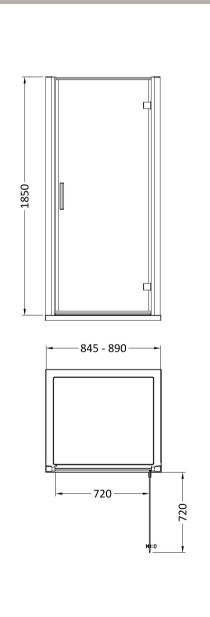




<b>Product Dimensions</b>	
Height (mm):	1850
Width (mm):	790
Depth (mm):	44
Nett Weight (kg):	26.5
Packaging Dimensions	
Height (mm):	1910
Width (mm):	825
Length (mm):	65
Gross Weight (kg):	26.5
Packaging Data	
Box Colour:	Brown Cardboard Box - Printed
Box Qty:	1
Label Size:	100 x 50
Label Colour:	Not Applicable
Label Qty:	0
<b>Outer Box Dimensions (If A</b>	Applicable)
Height (mm):	
Width (mm):	
Depth (mm):	
Length (mm):	
Gross Weight (kg):	
Barcode:	5055369080373
<b>Product Details</b>	
Country of Origin:	China
Fitting Instruction:	No
CE & UKCA:	Yes
Profile Material:	Aluminium
Profile Finish:	Chrome
Adjustments (mm):	745mm - 790mm
Entry Width (mm):	620mm
Swing In Dim (mm):	N/A
Swing Out Dim (mm):	620mm
Radius (mm):	Not Applicable
Glass Thickness (mm):	6
Easy Fit:	No
Easy Clean:	No
Handle Style:	Square T Shape Handle
Handle Material:	Metal
Enclosure Design:	Semi-Frameless
Wheel Type:	Not Applicable
Support Bar Included:	Support Bar Not Included
Extras:	None

Sales Code: AQHD90 Description: Pacific Hinged Shower Door 900mm





<b>Product Dimensions</b>	
Height (mm):	1850
Width (mm):	890
Depth (mm):	44
Nett Weight (kg):	29.2
Packaging Dimensions	
Height (mm):	1910
Width (mm):	925
Length (mm):	65
Gross Weight (kg):	29.2
Packaging Data	
Box Colour:	Brown Cardboard Box - Printed
Box Qty:	1
Label Size:	100 x 50
Label Colour:	Not Applicable
Label Qty:	0
<b>Outer Box Dimensions (If A</b>	pplicable)
Height (mm):	
Width (mm):	
Depth (mm):	
Length (mm):	
Gross Weight (kg):	
Barcode:	5055369080380
<b>Product Details</b>	
Country of Origin:	China
Fitting Instruction:	No
CE & UKCA:	Yes
Profile Material:	Aluminium
Profile Finish:	Chrome
Adjustments (mm):	845mm - 890mm
Entry Width (mm):	720mm
Swing In Dim (mm):	N/A
Swing Out Dim (mm):	720mm
Radius (mm):	Not Applicable
Glass Thickness (mm):	6
Easy Fit:	No
Easy Clean:	No
Handle Style:	Square T Shape Handle
Handle Material:	Metal
Enclosure Design:	Semi-Frameless
Wheel Type:	Not Applicable
Support Bar Included:	Support Bar Not Included
Extras:	None