OP TS3650 EL C

OPAC Shower Range TS3650 Opac Lever Exposed Shower Valve



Specification					
Finish/Colour:	Chrome Plated				
Main Construction Material:	Brass				
No of Controls:	1				
Shower Type:	Sequential				
Shower Head Type:	N/A				
Valve/Cartridge Type:	Sequential Cartridge				
Maximum Hot Water Supply Temperature °C:	65				
Maximum Static Pressure: (bar)	10				
Plumbing System Suitability:	Suitable for all plumbing systems				
Minimum Dynamic Pressure:	Min: 0.2 bar, Max: 5 bar				
Connection Inlet:	15mm Compression				
Connection Outlet:	G 1/2"				
Isolation Valve Included:	Yes				
Check Valve Included:	Yes				

Features:

- Single sequential control for both temperature and flow
- High performance even at low pressure
- Automatic shut off in the event of hot or cold water supply failure
- Adjustable isolation inlet elbows allow centres between 140mm-160mm
- Integral thermal flushing for infection control

Product Certifications:



WRAS Certificate No: 2005903 WRAS Expiry Date: 31/05/2025

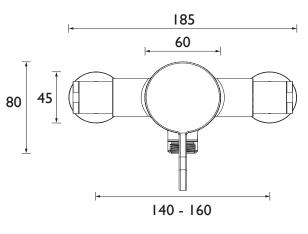


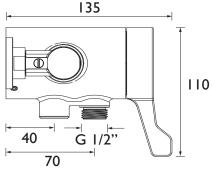
TMV3 Cert No: NSF2277/0720 TMV3 Expiry Date: 16/07/2025



TMV2 Cert No: NSF2276/0920 TMV2 Expiry Date: 11/09/2025

Dimensions (measurements in mm)





Flow Rates (I/min)								
System Pressure (bar)	0.2	0.5	1	2	3	5		
Open Outlet (mixed)	3.9	6.3	6	7	7.5	8		

TECHNICAL DATA SHEET





OP TS3650TO EL C

OPAC Shower Range TS3650 Opac Lever Rigid Riser Shower Valve



Features:

- Single sequential control for both temperature and flow
- High performance even at low pressure
- Automatic shut off in the event of hot or cold water supply failure
- Adjustable isolation inlet elbows allow centres between 140mm-160mm
- Integral thermal flushing for infection control

Product Certifications:



WRAS Certificate No: 2005903 WRAS Expiry Date: 31/05/2025



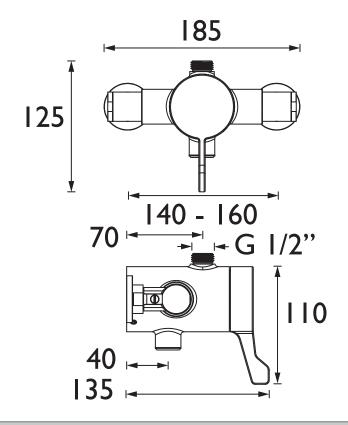
TMV3 Cert No: NSF2277/0720 TMV3 Expiry Date: 16/07/2025



TMV2 Cert No: NSF2276/0920 TMV2 Expiry Date: 11/09/2025

Specification					
Finish/Colour:	Chrome Plated				
Main Construction Material:	Brass				
No of Controls:	1				
Shower Type:	Exposed				
Shower Head Type:	N/A				
Valve/Cartridge Type:	Sequential Cartridge				
Maximum Hot Water Supply Temperature °C:	65				
Maximum Static Pressure: (bar)	10				
Plumbing System Suitability:	Suitable for all plumbing systems				
Minimum Dynamic Pressure:	Min: 0.2 bar, Max: 5 bar				
Connection Inlet:	15mm Compression				
Connection Outlet:	G 1/2"				
Isolation Valve Included:	Yes				
Check Valve Included:	Yes				

Dimensions (measurements in mm)



Flow Rates (I/min)									
System Pressure (bar)	0.2	0.5	1	2	3	5			
Open Outlet (mixed)	3.9	6.3	6	7	7.5	8			

TECHNICAL DATA SHEET



BRISTAN